# **Results Presentation**

March 2022

## Disclaimer

These materials have been prepared by Compañía General de Combustibles S.A. (the "Company") and are being furnished to you solely for your information. The information contained in these materials has not been independently verified. No representation or warranty express or implied is made as to, and no reliance should be placed on, the fairness, accuracy, completeness or correctness of the information or opinions contained herein. It is not the intention to provide, and you may not rely on these materials as providing, a complete or comprehensive analysis of the Company's financial position, operations or prospects. Some of the information is still in draft form and is subject to verification, finalization, and change. The information contained in these materials should be considered in the context of the circumstances prevailing at the time and has not been, and will not be, updated to reflect material developments which may occur after the date of its presentation.

Certain statements contained in these materials constitute forward-looking statements. Such forward-looking statements involve known and unknown risks, uncertainties and other factors, many of which are beyond our control, which may cause the actual results, performance or achievements of the Company to be materially different from those expressed or implied by the forward-looking statements in these materials. There can be no assurance that the results and events contemplated by the forward-looking statements contained in these materials will in fact occur. These forward-looking statements are based on numerous assumptions regarding our present and future business strategies and the environment in which we operate and are not a guarantee of future performance. Such forward-looking statements speak only as of the date on which they are made. The Company undertakes no obligation to update or revise any forwardlooking statement, whether as a result of new information, future events or otherwise.

The information contained herein is for discussion purposes only and this presentation does not constitute or form part of, and should not be construed as constituting or forming part of any offer or invitation to sell or issue, or any solicitation of any offer to purchase or subscribe for, any securities of the Company or of any other entity, nor shall any part of this document nor the fact of its distribution form part of or be relied on in connection with any contract or investment decision relating thereto, and it does not constitute a recommendation regarding any securities of the Company or of another entity.



NIC TO STORE

## 2021 Overview

On June 30, 2021, CGC acquired Sinopec Argentina, improving the oil & gas production mix and increasing the Company's consolidated production to more than 50 thousand BoE per day and boosting IP Reserves by more than 100%.

CGC believes that Sinopec Argentina's assets have significant potential in terms of conventional crude oil production.

On August 3, 2021, CGC entered into a US\$ 115 million Syndicated Loan with ICBC, Citibank, Santander, Galicia, Itaú, Macro and Banco de Valores, at an interest rate of 8.50%.



On November 7, 2021, CGC fully repaid the CGC21 international bond for a total amount of US\$ 85.2 million.

On November 17, 2021, Sinopec Argentina Exploration and Production Inc. (subsidiary of CGC) entered into an Extension Agreement with the Energy Institute of the Province of Santa Cruz, in order to extend the term of the exploitation concessions located in the San Jorge Gulf Basin for 10 additional years. This Agreement was ratified by Law No. 3771 enacted by the Province of Santa Cruz on December 22, 2021.



# 2021 Overview (Cont.')



During 2021, CGC issued bonds for US\$ 170 million in the local market, including a US\$ 100 million 6.05% ten-year bond.

- Additionally, during 2021 CGC received upgrades in all its credit ratings, both locally (Moody's A+ and FixScr AA-) and internationally (S&P CCC+ and Fitch B-).
- During 2021, Revenues totaled AR\$72,857.0 million (or approximately USD709.3 million) and Total Adjusted EBITDA (including dividends received) amounted to AR\$34,239.8 million (or approximately USD333.3 million).<sup>(1)</sup>

 $\overline{\mathbf{i}}$ 

As of December 31, 2021, Cash & Cash Equivalents amounted to AR\$ 17,737.2 million (approximately US\$ 172.7 million). CGC's total financial debt amounted to AR\$ 52,314.2 million (approximately US\$ 509.3 million). Net Leverage Ratio decreased to 0.89x and Interest Coverage Ratio increased to 10.80x.

(1) Figures were converted to US\$ using the following EoP exchange rate: US\$ 1.00: AR\$ 102.72 for 4Q21.

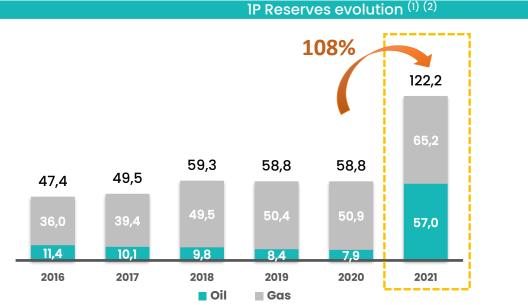




#### **Oil & Gas Reserve Base**

CGC owns an attractive oil & gas reserve base of 2P reserves of 162.2 Mmboe.

Austral Basin's Reserves Profile as of December 31, 2021 <sup>(1)</sup>			
Reserve Type	Oil (MMbbl)	Gas (Mmboe) <sup>(2)</sup>	Total (Mmboe)
1P Reserves	57.0	65.2	122.2
2P Reserves	78.1	84.1	162.2
3P Reserves	89.1	98.2	187.3



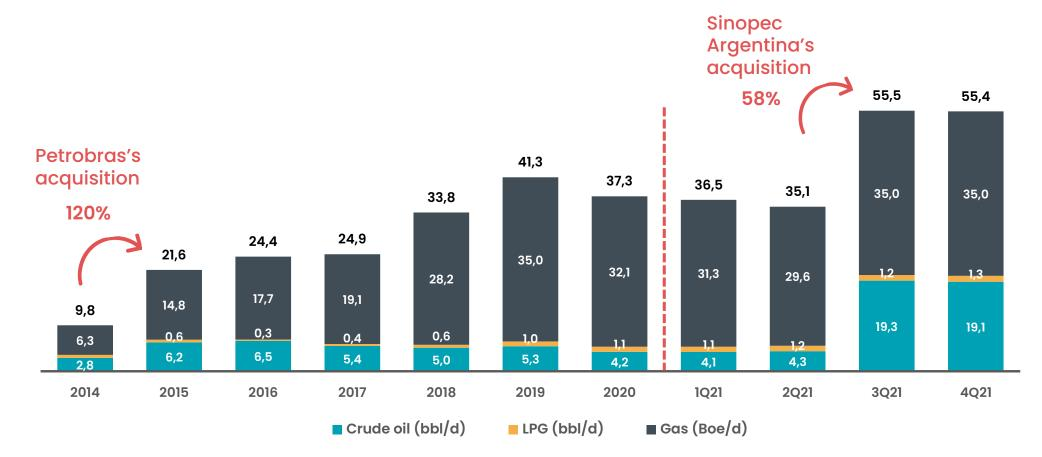
Reserves calculation based on DeGolyer and MacNaughton report, as of December 2021.
Gas reserves were estimated at their real calorific value.





#### Our Production Since Corporación America Acquired CGC (2013-2021)

Net average daily production (in Mboe/d – wellhead production)



#### One of the lowest leverage ratios in the Argentine Oil & Gas industry

1Q22

As of December 31, 2021

**2.82 years** Average Life

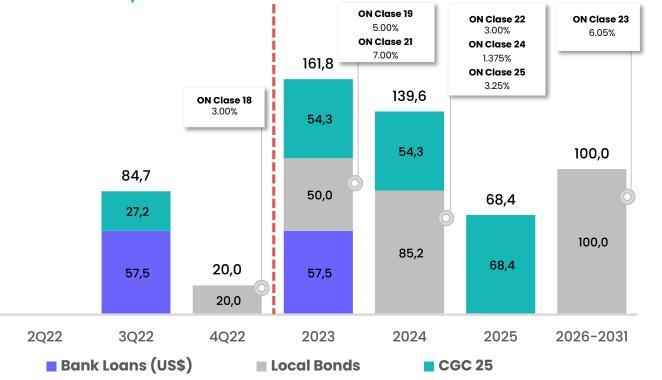
7.70% Average Cost

## U\$S172,7 millions

Cash & Cash Equivalents



Debt profile as of February 28, 2022



CGC

On October, 2021, CGC exchanged USD 8.2 million of the CGC21 bond for the CGC25 bond.

On November 7, 2021, CGC fully repaid the CGC21 bonds that had not participated in the Exchange Offer, for a total amount of USD 85.2 million.

The Company issued two local Notes (Obligaciones Negociables) in February 2022: Series 24 (US\$54.0 million) and Series 25 (US\$11.3 million).

The Company does not face significant maturities until 3Q22.

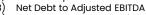
# 2021 Results

170

## **2021 Results Summary**

CGC had a strong operational and financial performance during 2021, improving production & reserves and reducing leverage.





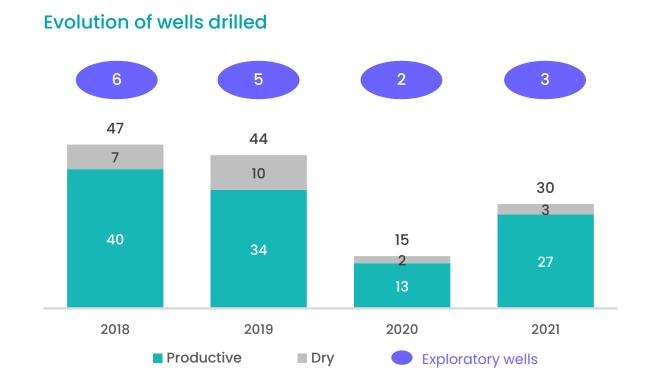
(1)

Figures converted to US\$ using the following EoP exchange rate per US\$ 1.00: AR\$102.72 as of December 2021.



## 2021 Drilling campaign





#### Wells drilled in 2021

**27** Productive wells in 2021

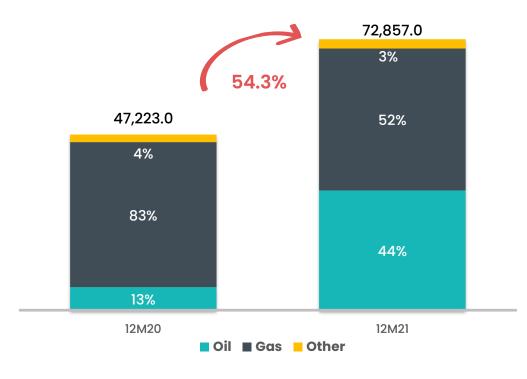
90%100%Success rateGas wells drilled

CGC drilled **30 wells** during 2021, three of which were exploratory, with a **total success rate of 90%** (and of 96% if only development wells are considered).

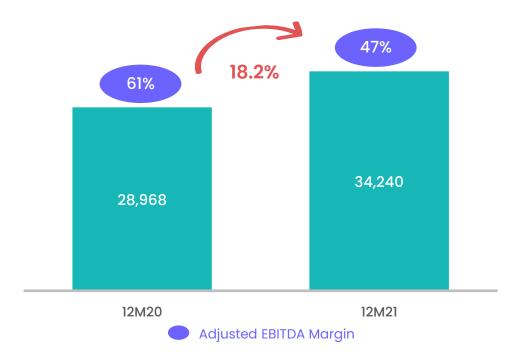


## **2021 Net Sales and Adjusted EBITDA evolution**

#### Net Sales evolution (in AR\$ million)



# Adjusted EBITDA and Adjusted EBITDA margin evolution (in AR\$ million)

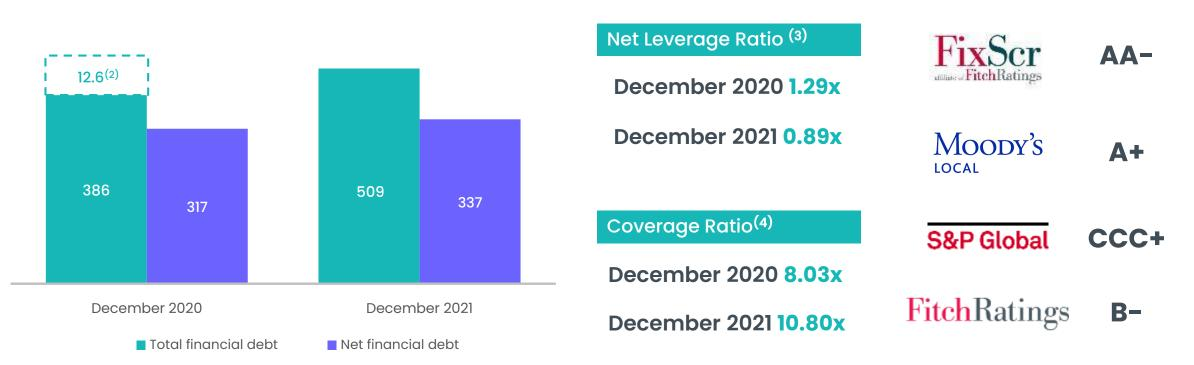


**Net Sales** reached AR\$ 72,857.0 million (approximately **US\$ 709.3 million**), an increase of 54.3% compared to 2020. **Adjusted EBITDA** amounted to AR\$ 34,239.8 million (approximately **US\$ 333.3 million**), a 18.2% increase compared to 2020.



## Debt and Leverage as of December 31, 2021

CGC presents one of the lowest leverage ratios in the Argentine Oil & Gas industry <sup>(1)</sup>

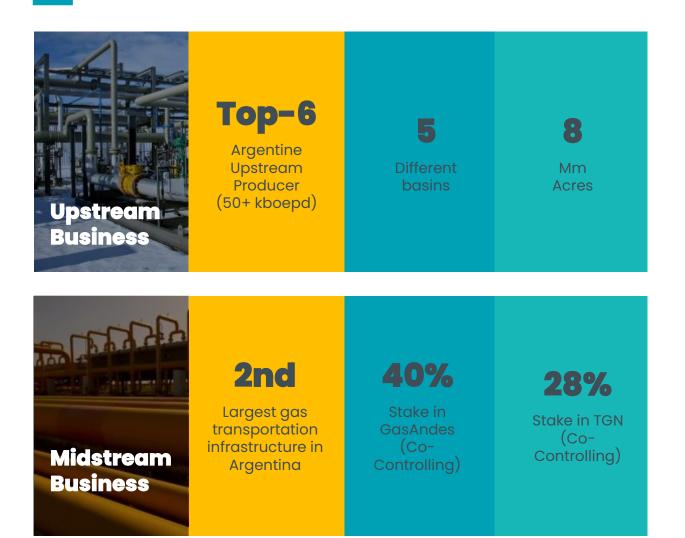


#### Notes:

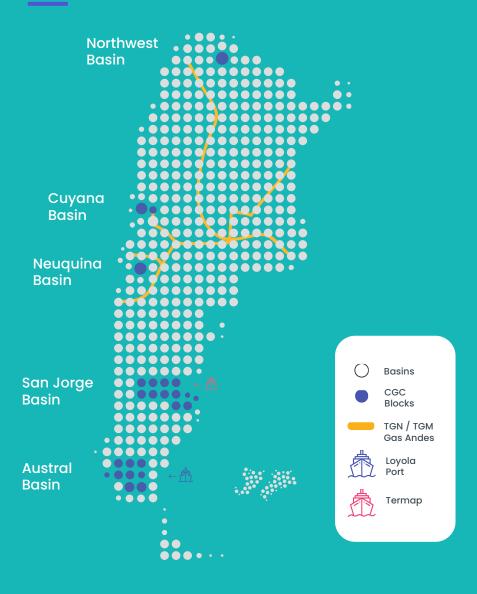
- 1) Converted to US dollars using the following end of period exchange rates: US\$ 1.00: AR\$ 84.15 for December 31, 2020 and AR\$ 102.72 as of December 31, 2021.
- (2) Corresponds to "ON Clase 10", a non-recourse bond. All payments will be exclusively made with dividends or other remunerations received by the shareholders of Gasinvest, GasAndes Argentina and GasAndes Chile, or with the sale of the respective shares. Therefore, this bond is not considered for the calculation of Net Leverage and Coverage ratios. Likewise, insufficient funds obtained by dividends or remunerations at maturity will not constitute an event of default, but will enable the sale of the respective shares. This bond was fully amortized in July 2021.
- (3) Net Leverage Ratio calculated in accordance with the Indenture of CGC's 2025 Senior Notes.
- (4) Calculated as the ratio of Adjusted EBITDA to net interest expense, in accordance with the Indenture of CGC's 2025 Senior Notes.



#### CGC at a Glance

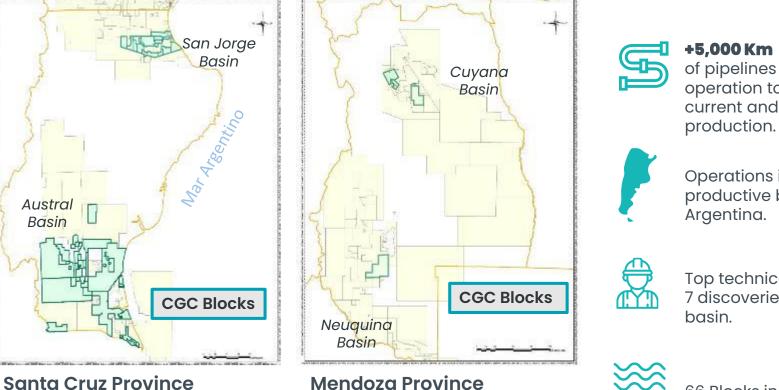


#### **Geographical footprint**





#### **Our Assets: Upstream**



#### **Upstream Business Highlights**

of pipelines in operation to evacuate current and future

Operations in 100% of productive basins in

Top technical team with 7 discoveries in Austral



66 Blocks in 5 Basins



6<sup>th</sup> largest operator in Argentina. Climbed from the 40<sup>th</sup> place in less than 10 years.



Own Terminal and Port in Austral Basin: 140,000 m3 of crude oil capacity.

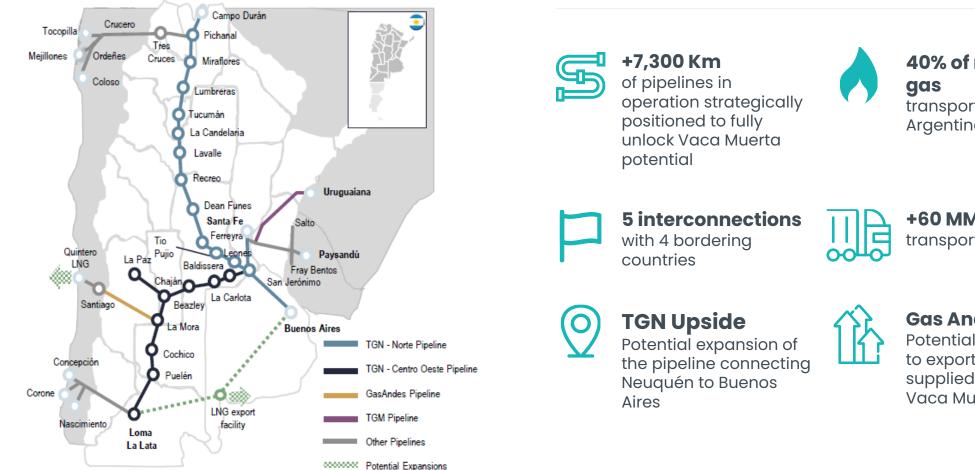


Gas Production Flexibility through Underground Gas Storage Facility.



8 MM Acres

## **Our Assets: Midstream**



#### Midstream Business Highlights



Argentina

CGC





transport capacity

#### **Gas Andes Upside**

Potential to double capacity to export gas to Chile, supplied by production from Vaca Muerta

## **Austral Basin Track Record**

CGC's Activity in the Austral Basin (2013-2020)

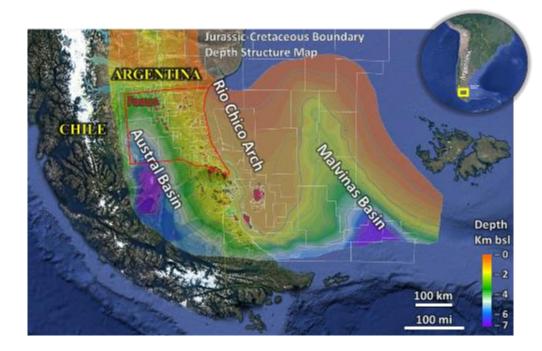


- Continuous investment
- Top Technical talent
- Always exploring
- Specific knowledge of our subsurface
- Cost oriented



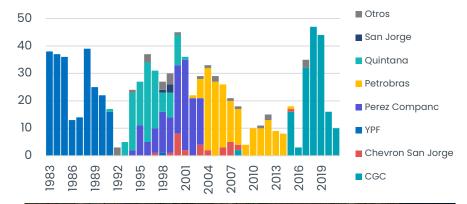
#### CGC

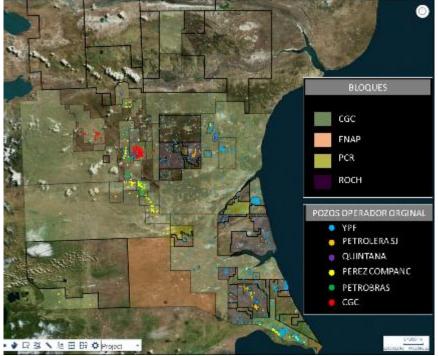
## **Deep Technical Knowledge**



- Since 2015, CGC has relentlessly explored the Austral Basin, pursuing the most ambitious drilling campaign in decades
- Multiple plays, in every different geological setting
- Reservoirs include tertiary, springhill, tobifera, piedra clavada, and in 2021 fracturing Palermo Aike, the basin's shale rock
- 7 discoveries with more than 600bcf of gas
- From exploration to development in less than 5 years to maximize value







# **Thank You**

CGC

Energía que crece