

### Disclaimer



These materials have been prepared by Compañía General de Combustibles S.A. (the "Company") and are being furnished to you solely for your information. The information contained in these materials has not been independently verified. No representation or warranty express or implied is made as to, and no reliance should be placed on, the fairness, accuracy, completeness or correctness of the information or opinions contained herein. It is not the intention to provide, and you may not rely on these materials as providing, a complete or comprehensive analysis of the Company's financial position, operations or prospects. Some of the information is still in draft form and is subject to verification, finalization, and change. The information contained in these materials should be considered in the context of the circumstances prevailing at the time and has not been, and will not be, updated to reflect material developments which may occur after the date of the presentation.

Certain statements contained in these materials constitute forward-looking statements. Such forward-looking statements involve known and unknown risks, uncertainties and other factors, many of which are beyond our control, which may cause the actual results, performance or achievements of the Company to be materially different from those expressed by, or implied by the forward-looking statements in these materials. There can be no assurance that the results and events contemplated by the forward-looking statements contained in these materials will in fact occur. These forward-looking statements are based on numerous assumptions regarding our present and future business strategies and the environment in which we operate and are not a guarantee of future performance. Such forward-looking statements speak only as of the date on which they are made. The Company undertakes no obligation to update or revise any forward-looking statement, whether as a result of new information, future events or otherwise.

The information contained herein is for discussion purposes only and this presentation does not constitute or form part of, and should not be construed as constituting or forming part of any offer or invitation to sell or issue, or any solicitation of any offer to purchase or subscribe for, any securities of the Company or of any other entity, nor shall any part of this document nor the fact of its distribution form part of or be relied on in connection with any contract or investment decision relating thereto, nor does it constitute a recommendation regarding any securities of the Company or of another entity.

## 1H20Results Summary



CGC had a better than expected performance in a very challenging environment during the first half of the year.







1H19: AR\$17.4 billion

1H19: AR\$10.7 billion



2Q19: 5,194.3 Mm<sup>3</sup>/d



2Q19: 1,034.9 m<sup>3</sup>/d<sup>(1)</sup>

### AR\$7.9 billion

Cash Position as of June 30,2020

AR\$1.6 billion

Capex in 1H20

1.07x

US\$318.8 MM

Net Leverage Ratio<sup>(2)(3)</sup>

Net Debt as of June 30, 2020(3)(4)

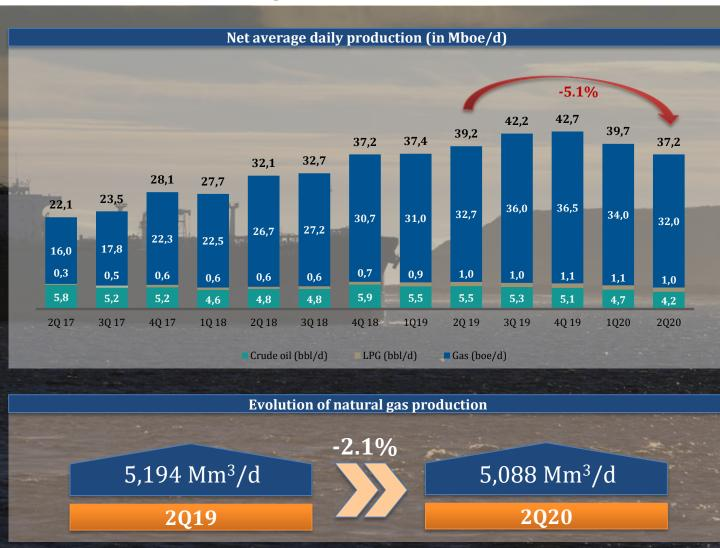
- Includes crude oil and LPG production.
- Net Debt to Adjusted EBITDA
- Non-recourse ON Clase 10 is not included. Considering this facility, Net Leverage Ratio is 1.14x.
- Figures in US\$ and AR\$ converted to US\$ using the following EoP exchange rate per US\$ 1.00: AR\$70.46, as of June 2020.

### 1H20 Production



CGC's Total Production reached 37.2 Mboe/d in 2Q20, which represents a decrease of 5.1% in comparison with 2Q19, and an increase of 15.9% compared to 2Q18.

- □ Average gas production was 5,088 Mm³ per day during 2Q20, which represented a decrease of 2.1% in comparison with 2Q19.
- ☐ Unconventional gas production represented 65% of CGC's total gas sales during 2Q20.
- □ Average oil production (crude + LPG) reached 824.8 m3 per day during 2Q20, a decrease of 20.3% in comparison with 2Q19.



### 1H20 Net Sales and Adjusted EBITDA



Net Sales reached AR\$12,373.4 million (approximately USD175.6 million) a decrease of 28.8% compared to 1H19. Adjusted EBITDA amounted to AR\$7,690.6 million (approximately USD109.1 million) a 28.3% decrease in comparison with 1H19. (1)(2)





(1) Figures disclosed in AR\$ as of June, 2020.

10.723

1H19

 $(2) \quad \text{Figures converted to US\$ using the following EoP exchange rate per US\$\,1.00: AR\$70.46, as of June\,2020.}$ 

7.691

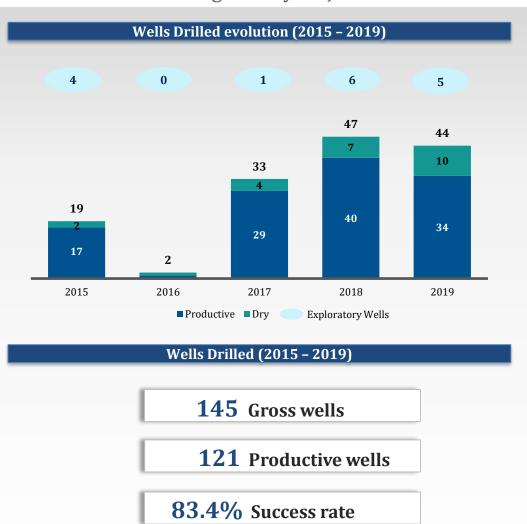
1H20

# 2019 Drilling Campaign



CGC drilled during 17 days in March 2020 until the lockdown and sanitary emergency was enforced, and was one of the first producers in Argentina to resume its drilling activity on June 2020.





### Debt & Leverage as of June, 2020



The Company has significantly reduced its net leverage since December 2017, and presents a solid interest coverage more than 7x.



# Total and Net Debt<sup>(1)</sup> (in US\$ million), Net Leverage and Coverage ratios 23.6<sup>(2)</sup> 383 357 432 June 2020

Net Leverage Ratio		Coverage Ratio <sup>(3)</sup>	
June 2020	1.07x	June 2020	7.37x
December 2019	0.81x	December 2019	9.71x

■ Total Debt ■ Net Debt

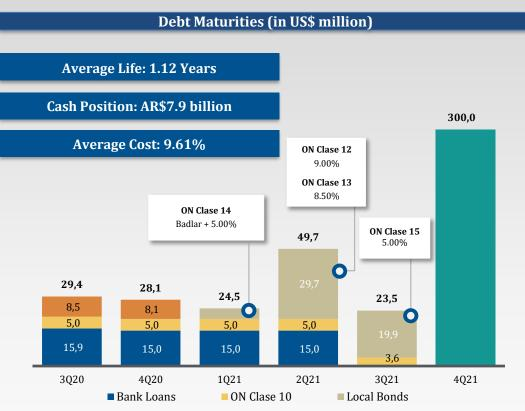
- (1) Converted to US\$ using the following end of period exchange rates per US\$1.00: AR\$59.89 for December 31, 2019 and AR\$70.46 as of June 30, 2020.
- (2) Corresponds to "ON Clase 10", a non-recourse bond. All payments will be exclusively addressed with dividends or other remunerations received as a shareholder of Gasinvest, GasAndes Argentina and GasAndes Chile, or with the sale of the respective shares. Thus, this bond is not considered for the Net Leverage and Coverage ratios. Likewise, insufficient funds obtained by dividends or remunerations at maturity will not constitute an event of default, but will enable the sale of the respective shares.
- (3) Calculated as the ratio of Adjusted EBITDA to net interest expense.

## Debt profile as of June, 2020



CGC is proactively working on the extension of its 2021's maturities.





- □ The company issued three series of Local Bonds in March 2020: Obligaciones Negociables Clase 12 (US\$15.3 million), Obligaciones Negociables Clase 13 (US\$14.3 million) and Obligaciones Negociables Clase 14 (approximately AR\$314.6 million or US\$4.5 million). Additionally, on May CGC issued a new local Obligacion Negociable (Serie 15), amounting to AR\$1,352.5 (approximately US\$20 million) maturing in 15 months.
- □ ON Clase 10 maturities correspond to five quarterly payments of US\$5.0 million each until July 2021.

# 1H20 Results Presentation

### Compañía General de Combustibles S.A.

Argentina. Honduras 5663 2nd Floor C1414BNE, Buenos Aires investors@cgc.com.ar

www.cgc.energy

